

Data Visualization & Story Telling

October 15, 2024



OUR MISSION

is to empower our members to achieve financial security through highly competitive products, exceptional service and trusted advice. We seek to be the #1 choice for the military community and their

families.

OUR CORE VALUES

Service. Loyalty. Honesty. Integrity.

OUR BEHAVIORS

We take ownership.

We strive for excellence.

We foster belonging.

OUR PERFORMANCE STANDARDS Exceptional Service Team

for members.

Winning Financial Community
Strength Impact

for employees.

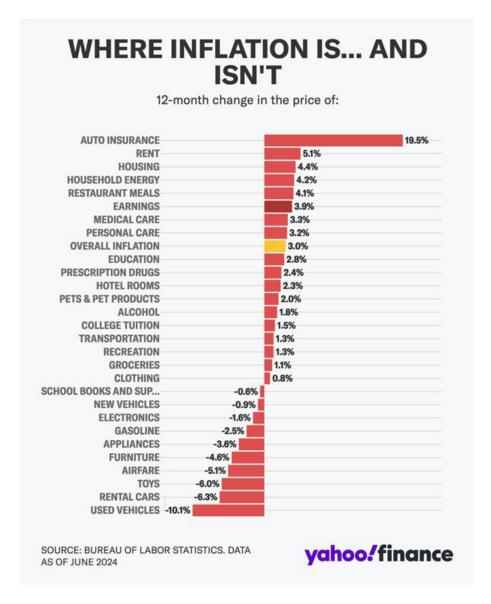
for the

for external

association. stakeholders. OPERATING WITHIN RISK APPETITE

Disclaimer





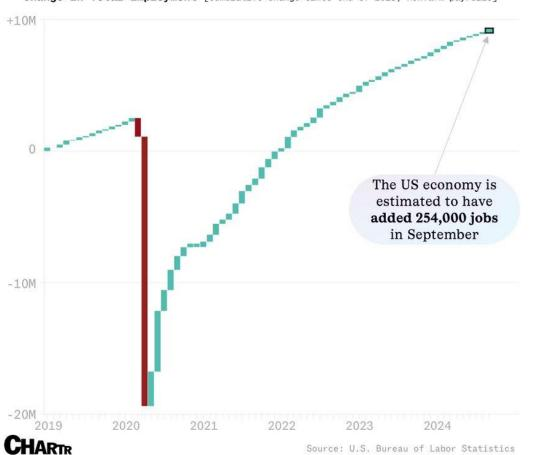
Auto insurance, Rent, and housing remain stubbornly high https://finance.yahoo.com/personal-finance/used-cars-and-some-groceries-heres-where-prices-are-easing-up-as-inflation-cooldown-continues-181129210.html

Introduction



Elevator Down, Stairs Up: The US Job Market Keeps Ticking Along

Change in Total Employment [Cumulative change since end of 2018, nonfarm payrolls]



Jobs have rebounded past pre-pandemic levels as the economy continues to power forward.

https://sherwood.news/business/moreamericans-have-jobs-than-everbefore/?utm_source=twitter&utm_medium=or ganic_social&utm_campaign=chartr_202410 07&utm_term=chartr

Role At USAA Bank



Which States Are Most **Vulnerable to Climate Change?** States by level of challenge faced from the impacts of climate change NY MA OH PA Highest... Higher... Average... Lower... Lowest... ...vulnerability Based on an analysis of 184 indicators covering environmental, social, economic and infrastructure effects on neighborhood-level stability Source: U.S. Climate Vulnerability Index

Mississippi is the most vulnerable to climate risk overall. "The CVI index is based on 184 indicators across environmental, social, economic and infrastructure metrics, looking at both preexisting vulnerabilities and future risks from climate change. It reveals how levels of preparedness vary at a neighborhood level and are a result of many interwoven factors, with some communities far more disadvantaged than others."

https://www.statista.com/chart/33223/stat es-by-level-of-challenge-faced-from-theimpacts-of-climate-change/

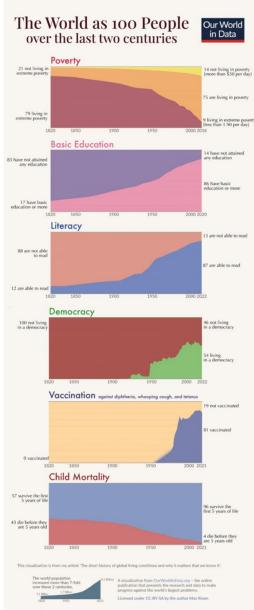








Vanity Metrics Versus Actionable Insight

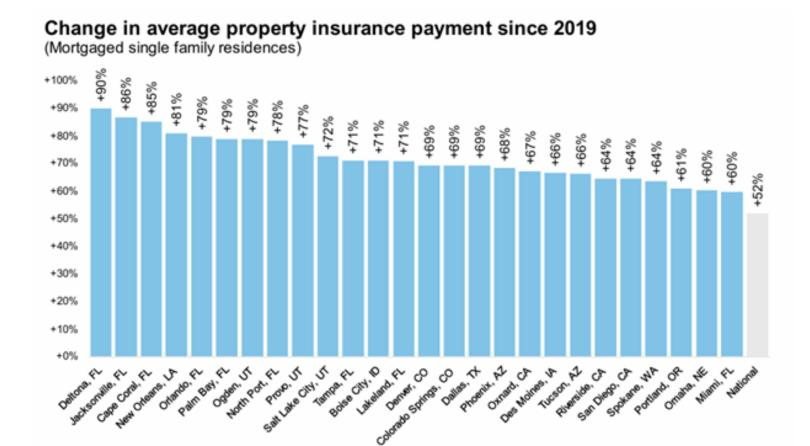


Why does the world feel like such a mess? Over the past two decades, poverty has decreased, education levels have increased, vaccinations have increased, child mortality rates have decreased, and Democracy continues to grow. https://www.voronoiapp.com/other/The-World-as-100-People-Over-the-Last-Two-Centuries-785

- Trigger & Alerts
- Trends 7/30/13
- MBR
- External Data Points

Know Your Users & Self Service





"Increased property insurance costs stand out; the average monthly insurance payment is up 52% since the start of 2020, with increases in some higher-risk areas as high as 90% over that same period" https://www.calculatedriskblog.com/2024/10/ice-mortgage-monitor-insurance-costs.html

- Trigger & Alerts
- Trends 7/30/13
- MBR
- External Data Points